




Health Behaviour in School-aged Children (HBSC)

A World Health Organisation Cross-national Collaboration

April 2012







Outline

- Background
- Methodology
- Framework
- 2010 Results
- Summary











HBSC Background

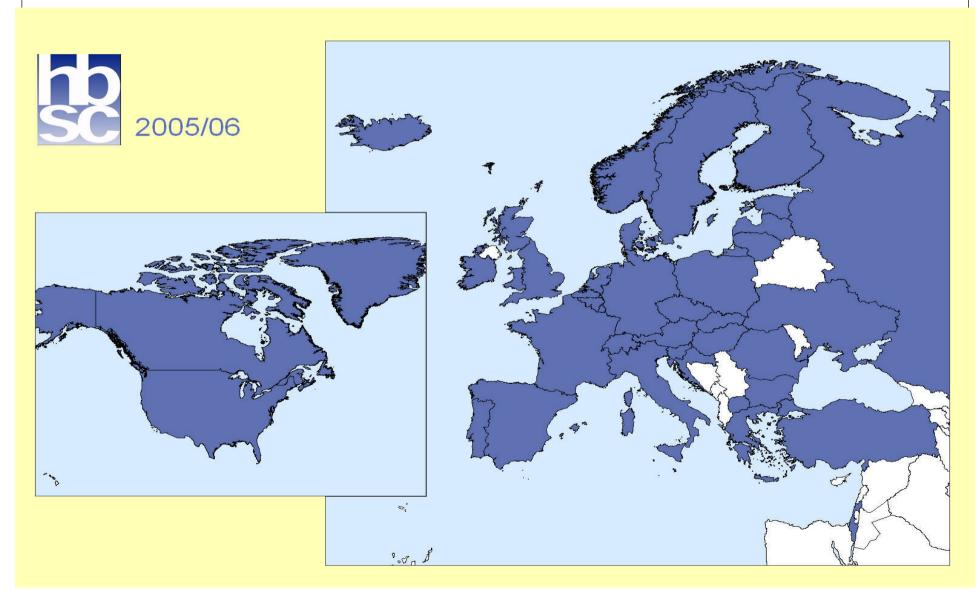
- Collaborative study with WHO European Region;
- Initiated in 4 countries in 1982;
- 43 countries and regions in 2010;
- Irish data collected over four cycles since 1998.





An Roinn Sláinte DEPARTMENT OF HEALTH

HBSC International 2010 — 43 countries/regions







HBSC Objectives

- To initiate and sustain national and international research, expertise and intelligence in the field;
- To monitor and compare health behaviours of school-aged children;
- To develop partnerships with relevant external agencies;
- To disseminate findings.





An Roinn Sláinte DEPARTMENT OF HEALTH

HBSC Ireland

- Four cycles of data collection to date:
 - 1998
 - N= 8497
 - 5th class to 5th year; 10-17 year olds
 - 2002
 - N= 8424
 - 5th class to 5th year; 10-17 year olds
 - 2006
 - N=13738
 - 3rd class to 5th year; 9-17
 - 2010
 - N=16060
 - 3rd class to 5th year; 9-17









HBSC Methodology

- Research protocol developed by the network:
 - Mandatory questions;
 - Optional packages.
- Random / systematic-random sampling;
- Self-administered questionnaires.







HBSC framework

Children's lives

SES:

Gender

Age

Social

Class

Ethnicity

Contexts:

Family

School

Peers

Risk behaviours:

Drinking, smoking...

Health enhancing behaviours:

Physical activity, nutrition...

Health outcomes:

Life satisfaction
Self rated health
Injury


. . .







2010 RESULTS









Ten Sections

- 1. General Health
- 2. Smoking
- 3. Alcohol
- 4. Drug use
- 5. Food and Dietary Behaviour
- 6. Exercise and Physical Activity
- 7. Self-care
- 8. Injuries
- 9. Physical Fighting and Bullying
- 10. Sexual Health Behaviours

Presented by age, gender and parental social class.

Comparisons to 2006 where available.







Main Changes from 2006

The Good News	
Increase	Never drank;
Decrease	Smoking; Drinking; Drunkenness; Cannabis use; Soft drinks and sweets consumption; Injuries; Bullying others
No Change	Self-rated health; Happiness; Life satisfaction

The Not-So-Good News	
Increase	Going to school or to bed hungry
No Change	Fruit consumption; Physical activity; Fighting; Bullying victimisation








Young peoples perspective

- Held a workshop with young people to get their response to the report.
- A selection of their comments are highlighted throughout the results section.
- 2nd year pupils aged 13 to 15; mix of boys and girls (N=25).









General Health







Figure 4: Percentages of boys who report feeling very happy about their lives at present

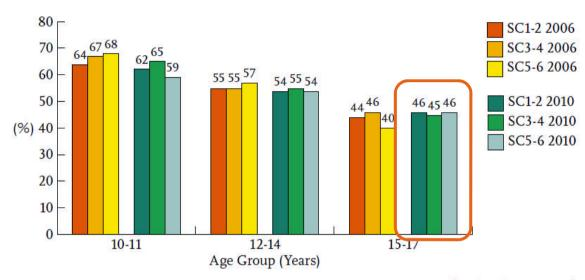
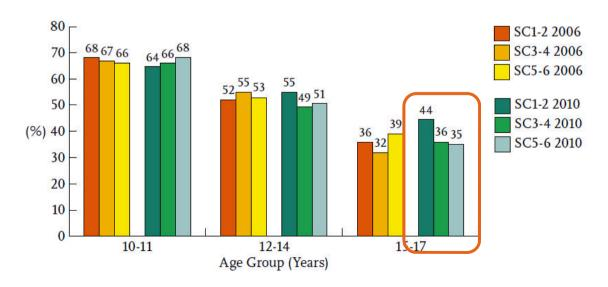


Figure 5: Percentages of girls who report feeling very happy about their lives at present









Smoking

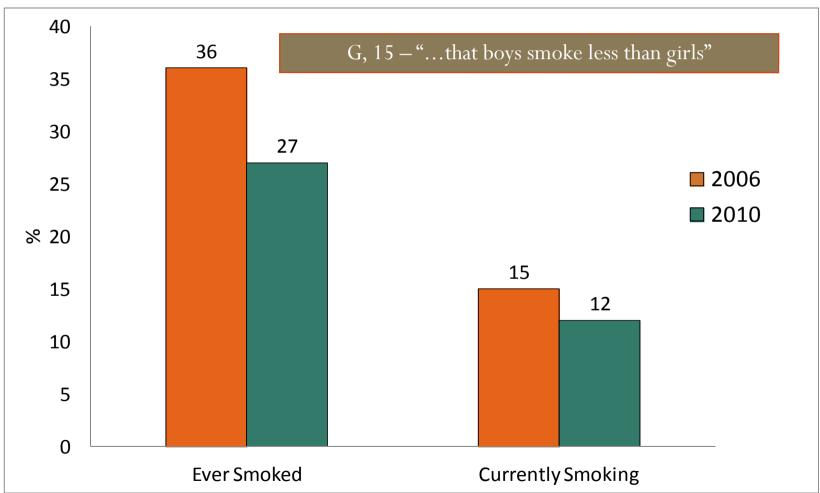








Figure 12: Percentages of boys who report that they are current smokers

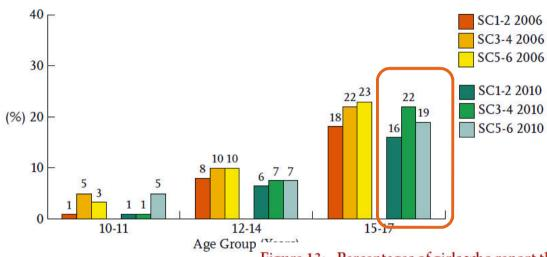
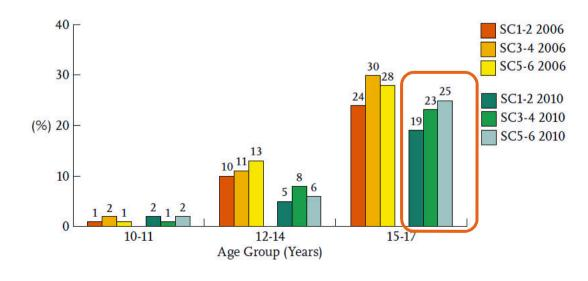


Figure 13: Percentages of girls who report that they are current smokers









Alcohol

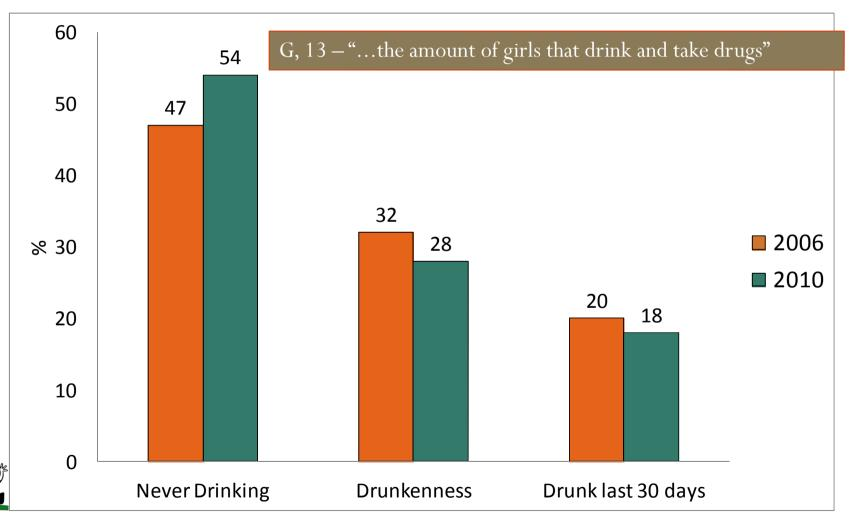








Figure 17: Percentages of boys who report having had an alcoholic drink in the last month

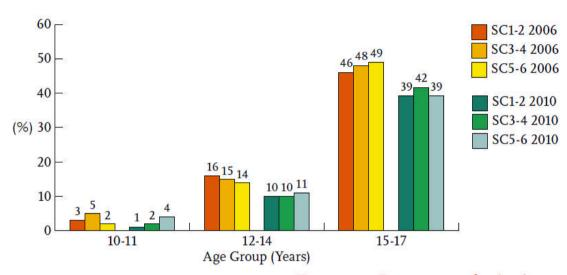
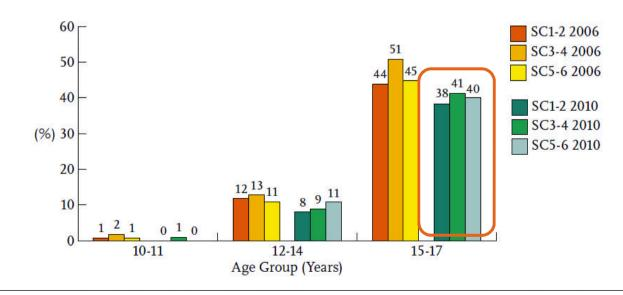


Figure 18: Percentages of girls who report having had an alcoholic drink in the last month









Drug Use: Cannabis

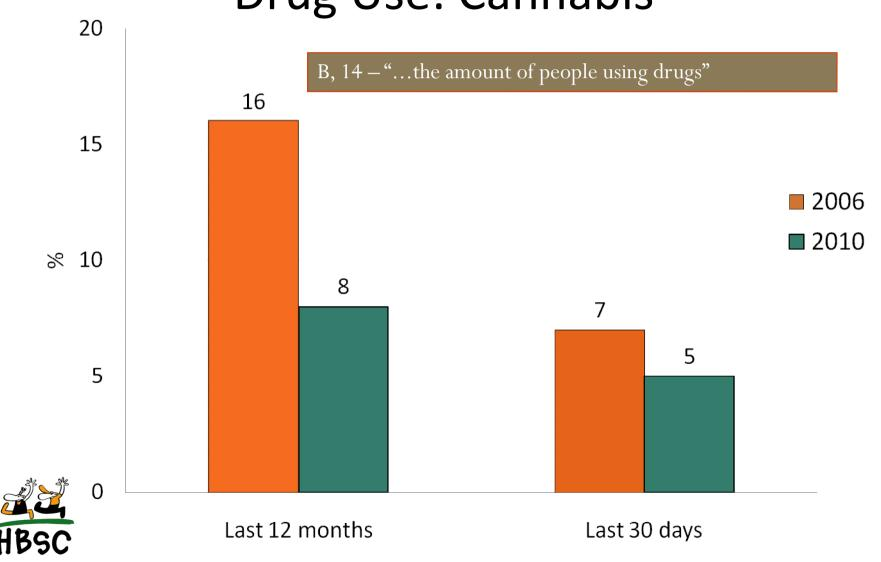






Figure 23: Percentages of boys reporting cannabis use in the last 12 months

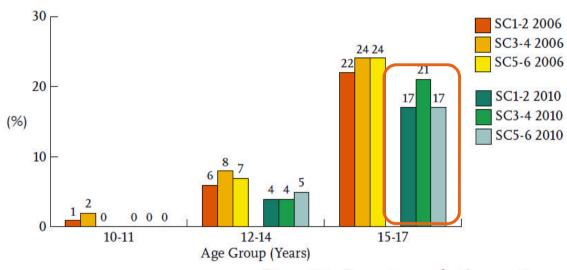
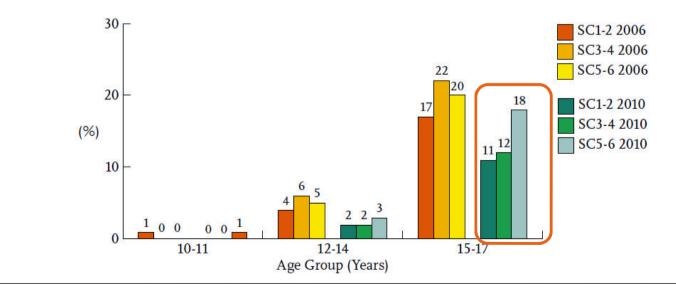


Figure 24: Percentages of girls reporting cannabis use in the last 12 months









Food Consumption

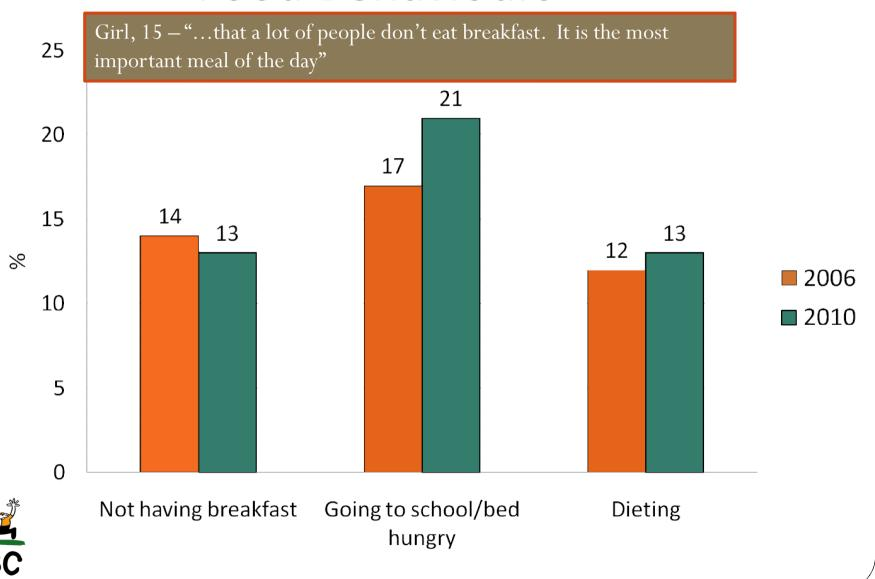








Food Behaviours







Exercise and Physical Activity

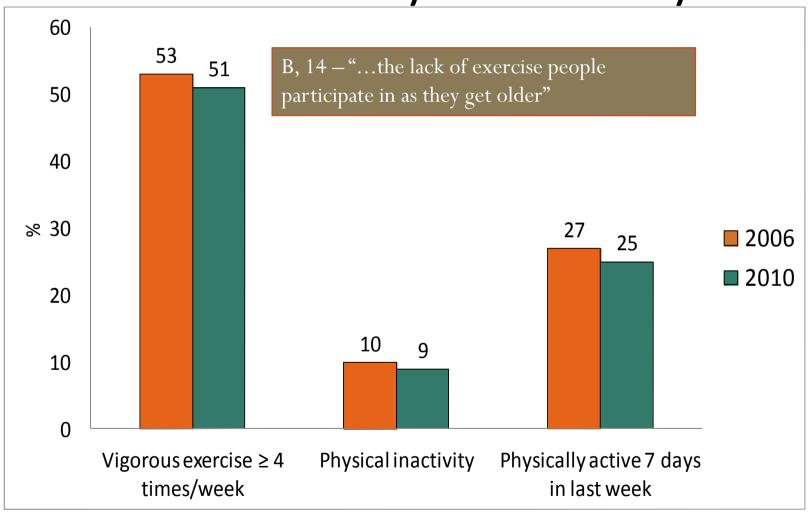








Figure 52: Percentages of boys who report being physically active on 7 days in the last week

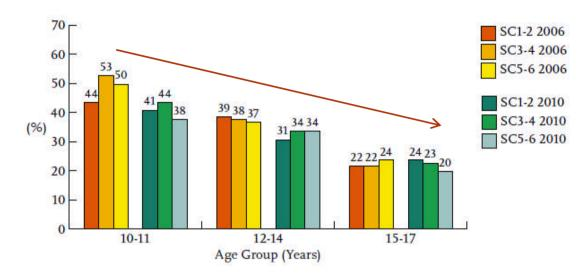
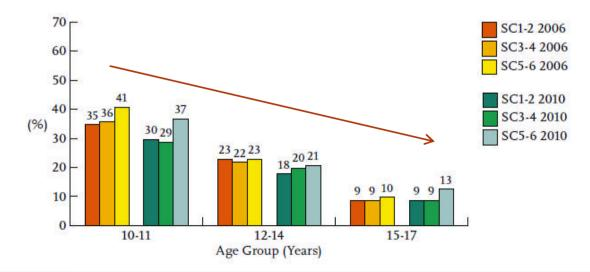
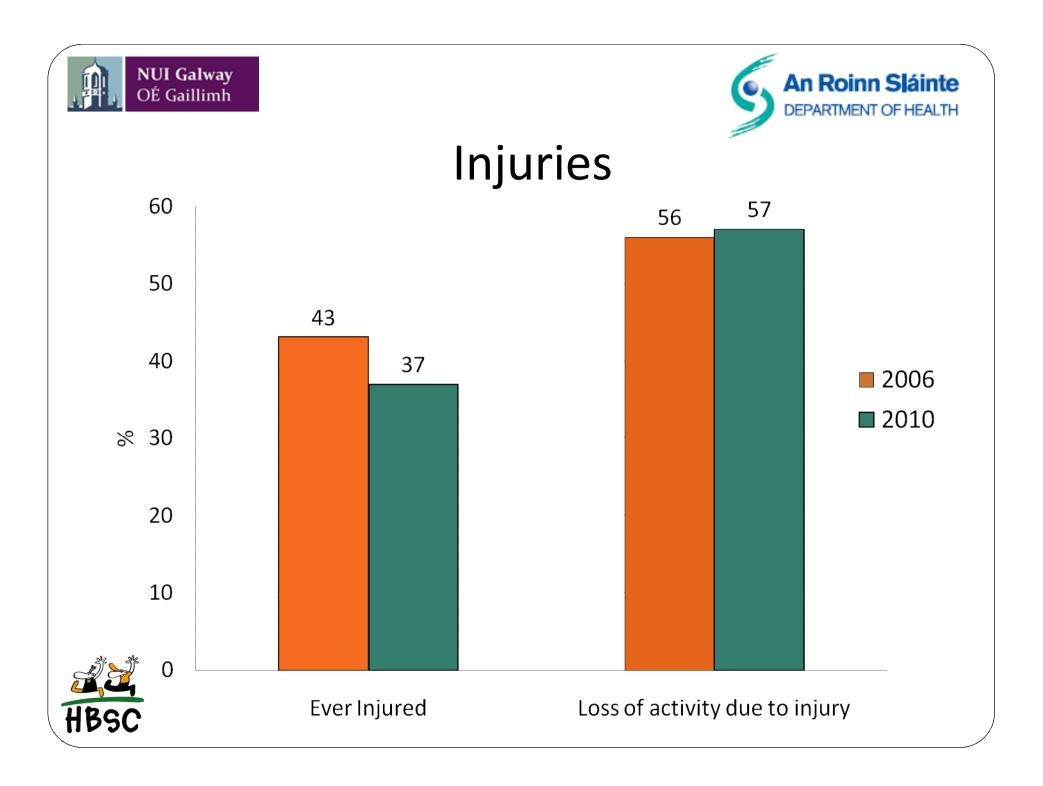


Figure 53: Percentages of girls who report being physically active on 7 days in the last week











Physical Fighting and Bullying

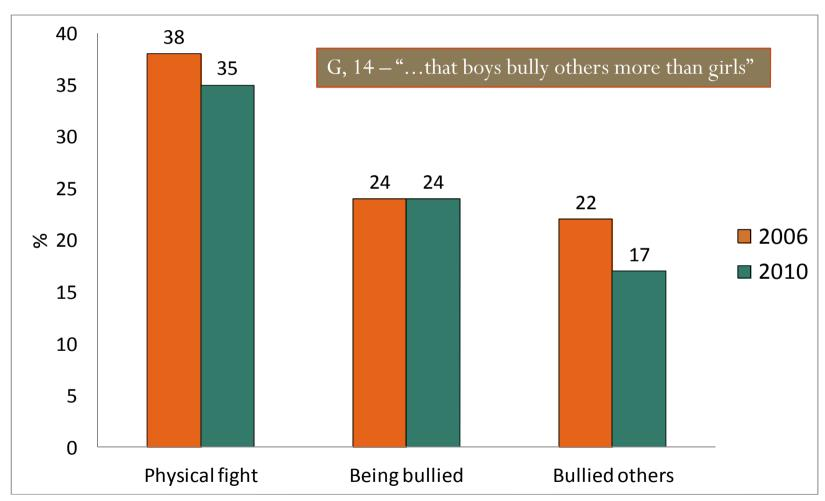
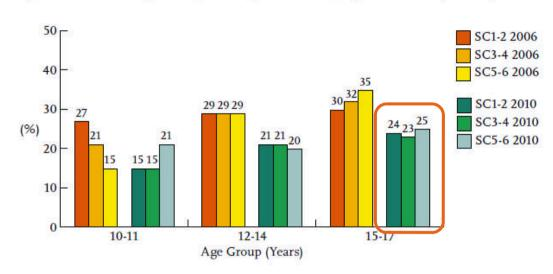






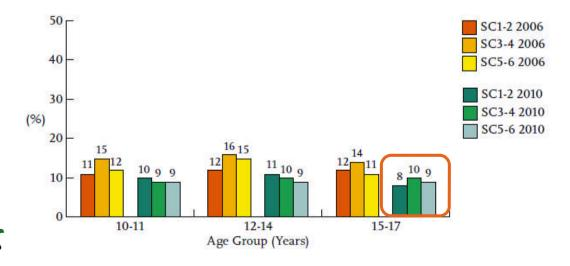


Figure 69: Percentages of boys who report ever bullying others in the past couple of months



Overall 22% of boys and 10% of girls report ever bullying others in the past couple of months.

Figure 70: Percentages of girls who report ever bullying others in the past couple of months

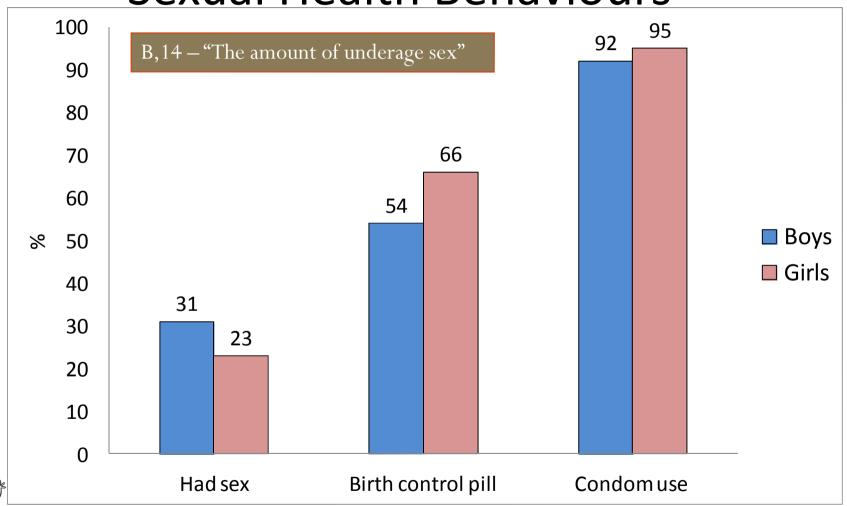








Sexual Health Behaviours









Dissemination of Irish data since 1998

- 39 reports (national and international).
- 90 scientific publications.
- 7 books / book chapters.
- >100 conference presentations.
- 20+ short reports.
- Fact sheets (20+ per cycle).









Summary

- Studying children's health behaviours for 12 years;
- Improvement on most indicators, but there is still room for improvement:
 - E.g. nutrition and physical activity
- However, children's lives are constantly changing;
- HBSC is looking to the future:
 - Child participation
 - Vulnerable groups
 - Geographic Information Systems (GIS)







Acknowledgements

The parents and children who consented and participated.

The Management Authorities, Principals and Teachers in all schools who participated.

The study advisory board.

International Co-ordinator: Prof Candace Currie, University of St. Andrews, Scotland.

International Databank Manager: Prof Oddrun Samdal, University of Bergen, Norway.

Funding from the Department of Health.

The Department of Children and Youth Affairs.







HBSC Ireland Team Members

- Dr. Saoirse Nic Gabhainn (Lead Principal Investigator)
- Dr. Michal Molcho (Co-Principal Investigator)
- Dr. Colette Kelly (Co-Principal Investigator)
- Ms Aoife Gavin
- Ms Natasha Clarke
- Ms Mary Callaghan
- Ms Larri Walker
- Dr. Amanda Fitzgerald







Contact Us

HBSC Ireland Website www.nuigalway.ie/hbsc

HBSC International Website www.hbsc.org

Contact HBSC Ireland hbsc@nuigalway.ie















Thank you.





