

ICUFL—Tech—Core—Cisco Webex

Author: Irial Conroy, Brian O'Donoghue

Contributors: <u>"Galway 'ICU FamilyLink' Contributor Group"</u>, consisting of Irial Conroy, Dr. Aoife Murray, Brian O'Donoghue, Breda McColgan, PJ McKenna, Frank Kirrane, Leonie Cullen

Acknowledgements: We acknowledge the assistance of the following in the preparation of this document - National University of Ireland Galway, University Hospital Galway & Saolta University Healthcare Group, IBM, Cisco

License: "ICUFL—Tech—Core—CiscoWebex" by <u>"Galway 'ICU FamilyLink'</u> <u>Contributor Group"</u> is licensed under <u>CC BY 4.0</u>

Version 1.0 June 8th 2020



1 Intent

This document details how to implement the core 'ICU FamilyLink' system using Cisco Webex Meetings and Cisco DX endpoints.

It is intended that the reader has first read the document 'ICUFL—Logical Architecture', which sets the context for 'ICU FamilyLink', both in terms of use-case and technical considerations.

2 Table of Contents

1	1 Intent			2
3	3 Table of Figures			3
4			ntation based on Cisco Webex	
			em Architecture	
	4.2		em Concepts	
	,		em Components	
	4.3		Cisco Webex Meetings	
	4.3		Cisco Webex Personal Meeting Rooms	
	4.3		Cisco DX	
	4.4	_	em Configuration and Customisation	
	4.4			
			Cisco Webex Account setup	
	4.4		Cisco Webex Account customisation	
	4.4	.3	Cisco DX customisation and configuration	10
	4.5	Oth	er Technical aspects	12
	4.5	.1	Networking	12
	4.5	.2	Security	12
5	Арр	endic	ces	14
5.1 Cred			dits	14



3 Table of Figures

Figure 1: System Architecture	3
Figure 2: Generic Cisco DX - controls	
Figure 3: Cisco DX with customized menu	
Figure 4: Cisco Account setup overview	
Figure 5 Cisco Webex Account/PMR	
Figure 6: Customized menu on DX-A	

4 Implementation based on Cisco Webex

This section outlines the specific technical implementation at University Hospital Galway (UHG) in Ireland, which uses Cisco Webex Meetings and Cisco DX video endpoint devices as the base technologies.

4.1 System Architecture

The high-level system architecture is shown in Figure 1.

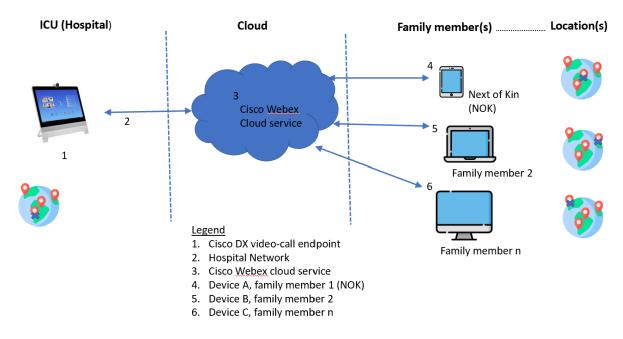


Figure 1: System Architecture



4.2 System Concepts

Each ICU (Intensive Care Unit) patient area or room covered by the solution is assigned a separate 'virtual conference room' (as a shorthand, let's refer to this as a 'Virtual Family Room'). Each Virtual Family Room has a specific URL.

Family members who attempt to join a video call will remain in a 'Virtual Waiting Room' until the staff member leading the call admits them to the video call.

The logical system flow is outlined in the document: 'ICUFL—Logical Architecture'.

The system concepts map to Cisco technical components, as follows:

- 'Virtual Family Room' functionality is provided via Cisco Webex Personal Meeting Rooms:
 - Each distinct 'Virtual Family Room' requires a separate Cisco Webex Personal Meeting Room.
 - The system designer must assess how many 'Virtual Family Room(s)' are required; for example, one per patient area, one per physical room, or other allocation. This in turn determines how many Cisco Webex Personal Meeting Rooms are required for the system.
- 'Virtual Waiting Room' functionality is provided by the Cisco Webex Personal Meeting Room.
- Video endpoint(s) are implemented using a Cisco DX video endpoint.

Subsequent sections provide more detail on each system component.

4.3 System Components

4.3.1 Cisco Webex Meetings

Cisco Webex Meetings is a cloud-based video-conferencing solution that can be joined via desktop, mobile, browser and standards-based IP video devices (see further details at https://www.webex.com/).

For 'ICU FamilyLink' at UHG, Cisco Webex Meetings was customized in several ways (see 4.4).

4.3.2 Cisco Webex Personal Meeting Rooms

Cisco Webex Personal Meetings Rooms is a secure, always-on virtual meeting room mode for a Cisco Webex user. It essentially means that a Cisco Webex meeting does not need to be scheduled in the

"ICUFL—Tech—Core--CiscoWebex" by "Galway 'ICU FamilyLink' Contributor Group" is licensed under CC BY 4.0



Webex or Microsoft Outlook calendar, because it is always available and ready to host a meeting. A Cisco Webex Personal Meeting Room (PMR) allows Cisco DX video endpoints to call into Cisco Webex meetings and take on the Host privileges to control the meeting experience.

See further details at https://www.cisco.com/c/en/us/solutions/collaboration/pervasive-conferencing/index.html.

4.3.3 Cisco DX

Cisco DX is high-quality video-conferencing endpoint, with touchscreen operation (see further details at https://www.cisco.com/c/en/us/products/collaboration-endpoints/dx80/index.html).

For the UHG 'ICU FamilyLink' project, we used two models of DX: DX80 & DX70.

Figure 2 shows a generic DX, highlighting the controls.



Front View and the Home Screen



- Camera with privacy shutter, turn counter-clockwise to shut and clockwise to open
- Microphone mute button, loudspeaker volume controls and USB socket on the right side of the unit.
- 3 Power On/Off
- 4 Loudspeaker
- **6** Microphone in each leg. As default, the microphones are set in *Focused* mode. This mode suppresses extraneous noise without affecting your voice.

Figure 2: Generic Cisco DX - controls

Figure 3 shows a Cisco DX80, with an example of a customised menu.






Figure 3: Cisco DX with customized menu



4.4 System Configuration and Customisation

4.4.1 Cisco Webex Account setup

The setup flow for Cisco Webex Accounts is outlined in Figure 4. All Cisco Webex administration (Site, DX Endpoint and User accounts) is done using the Cisco Webex Control Hub (accessible via https://www.webex.com).

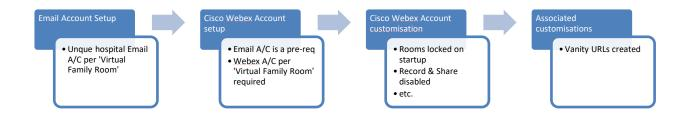


Figure 4: Cisco Account setup overview

Notes:

- Email accounts are set up via the Hospital Email system. These are linked to each Webex Personal Meeting Room (one email account per Webex Personal Meeting Room)
- Vanity URLs (such as http://cs.co/icu-101) are short URLs that are easy to remember and type. These URLs make it easier for family members to access the Personal Meeting Rooms, when they type the URL into a browser (for example, instead of typing https://hostA.webex.com/meet/icu-101). If you want to shorten the Webex URLs, you should pick a preferred URL shortening service (the cs.co URL shortener tool might only be available to certain individuals, such as Cisco employees and partners).



4.4.2 Cisco Webex Account customisation

Webex Account customisations are applied at two levels:

- i. Cisco Webex Site: Applied by Cisco Webex site administrator (via http://admin.webex.com)
- ii. Cisco Webex Meetings Personal Meeting Room (PMR): Applied by Cisco Webex PMR account owner (via http://www.webex.com)

Cisco Webex Site Disabled Applied to applicable Webex Accounts on the site	Level	Property/Setting	Modify To	Notes
Email Address (for attendees) Share Chat Disabled End Meeting once Host leaves Encryption for voice & video in transit Meetings PMR My Personal Room: Personal Room: Personal Room: Personal Room: Personal Room: Personal Room Link' My Personal Room: Personal Room Selected) Automatic Lock My Personal Room: Personal Room: Automatic Lock My Personal Room: Personal Room: Automatic Lock My Personal Room: Personal Room: Alternate Host Personal Room: Alternate Host Personal Room: Alternate Host Poptional Disabled Example: Change 'XXX ICU-101 Personal Room' (ICU-101' Example: Change Https://hostA.webex.com/meet/ZZZ.icu-101 to https://hostA.webex.com/meet/icu-101 This means that family members to acill to enter an email address to attend the video call Example: Change Https://hostA.webex.com/meet/ZZZ.icu-101 to https://hostA.webex.com/meet/icu-101 Enable (that is, selected) Bernatic Alternate Host This means that family members to acill Example: Change Https://hostA.webex.com/meet/ZZZ.icu-101 to https://hostA.webex.com/meet/ZZZ.icu-101 This means that family member don' Enabled Example: Change Https://hostA.webex.com/meet/ZZZ.icu-101 to https://hostA.webex.com/meet/ZZZ.icu-101 This means that family member acill Example: Change Https://hostA.webex.com/meet/ZZZ.icu-101 to https://hostA.webex.com/meet/ZZZ.icu-101 This means that family acill Example: Change Https://hostA.webex.com/meet/ZZZ.icu-101 to https://hostA.webex.com/meet/ZZZ.icu-101 Enable (that is, selected) Bernatic Alternate Host This means that family acill Example: Change HX ICU-101' Example: Change HX ICU-101' Enable (that is, selected) Bernatic Alternate Host This means that family acill Example: Change HX ICU-101' ICU-101' ICU-101' ICU-101' ICU-101' ICU-101' ICU-101'	Cisco Webex	Recording	Disabled	Applied to applicable Webex Accounts on the
attendees) Share Chat Chat Disabled End Meeting once Host leaves Encryption for voice & video in transit Cisco Webex Meetings PMR Meetings PMR Moetings PMR Moeming Personal Room (ICU-101' Moetings PMR Moeming "XXX ICU-101 Personal Room' ICU-101' Micu-101' Micu-101' Micu-101' Micu-101' Micu-101' Micu-101' Micu-101' Moetings PMR Moeming "XXX ICU-101 Personal Room' ICU-101' Moetinge "XXX ICU-101 Personal Room' ICU-101' Moetings "XXX ICU-101 Personal Room' ICU-101' Micu-101' Micu-101' Moetings "XX ICU-101 Personal Room' ICU-101' Moetings "XX ICU-101' Moetinge "XX ICU-101 Personal Room' ICU-101' Moetings "XX ICU-101' Micu-101' Moetings "XX ICU-101' Micu-101' Mo	Site			site
Share Disabled Chat Disabled End Meeting once Host leaves Encryption for voice & video in transit Cisco Webex Meetings PMR Meetings PMR Name' Meetings PMR Personal Room Name' My Personal Room: Family Room' name that you want family members to see in the 'Virtual Waiting Room' My Personal Room URL solely reflects the 'Virtual Foom' name (without extraneous prefix) the 'Virtual Family Room' name (without extraneous prefix) My Personal Room: I an be clearly thost A. webex.com/meet/ZZZ.icu-101 to https://hostA.webex.com/meet/icu-101 My Personal Room: Selected) Selected (I ominutes after meeting starts) My Personal Room: Automatic Lock I of My Personal Room: Selected) Automatic Lock I of My Personal Room: Selected) Alternate Host Alternate Host Automatic Lock I of My Personal Room: Selected) Alternate Host Alternate Host Automatic Lock I of Meeting once Enabled Enabled Example: Change 'XXX ICU-101 Personal Room' 10CU-101' 11CU-101' 12Example: Change 11CU-101' 12Example: Change 12Example: Change 13Example:		Email Address (for	Optional	This means that family members don't need
Share Disabled Chat Disabled End Meeting once Host leaves Encryption for voice & video in transit Cisco Webex Meetings PMR Personal Room: Name' My Personal Room Name' My Personal Room: Personal Room: Is a section of the Virtual Family Room' name (without extraneous prefix) My Personal Room Link' My Personal Room: Personal Room (without extraneous prefix) My Personal Room: Name (without extraneous prefix) My Personal Room: Personal Room: Name (without extraneous prefix) My Personal Room: Name (without extraneous prefix) My Personal Room: Selected) Automatic Lock Personal Room: Name (without extraneous prefix) My Personal Room: Name (without extraneous prefix) Alternate Host		attendees)		to enter an email address to attend the video
Cisco Webex Meetings PMR Personal Room: Amy Personal Room: Personal Room: Personal Room: Personal Room: Personal Room: Amy Personal Room Inik' My Personal Room Link' My Personal Room: Personal Room: Personal Room: Automatic Lock My Personal Room: Automatic Lock Automatic Lock My Personal Room: Alternate Host Disabled Enabled Example: Change 'XXX ICU-101 Personal Room' (YCU-101' Example: Change 'XXX ICU-101' Example: Change NYX ICU-101' Example: Change NYX ICU-101' Alternate Host Example: Change NYX ICU-101' Abranae 'XXX ICU-101 Personal Room' (ICU-101' Example: Change NYX ICU-101' To the proving to the part of th				call
End Meeting once Host leaves Encryption for voice & video in transit Cisco Webex Meetings PMR Meetings PMR Meetings PMR Meetings PMR My Personal Room: Name' My Personal Room: Name' My Personal Room: Name' My Personal Room: Name' Modify so that it reflects the 'Virtual Family Room' name that you want family members to eae in the 'Virtual Waiting Room' My Personal Room: Name' Modify so that the last section of the URL solely reflects the 'Virtual Family Room' name (without extraneous prefix) My Personal Room: Name' Modify so that the last section of the URL solely reflects the 'Virtual Family Room' name (without extraneous prefix) My Personal Room: Automatic Lock Automatic Lock Ny Personal Room: Alternate Host Example: Change 'XXX ICU-101' Example: Change https://hostA.webex.com/meet/ZZZ.icu-101 to https://hostA.webex.com/meet/ZZZ.icu-101 to https://hostA.webex.com/meet/cu-101 Enable (that is, selected) Disable (that is, not selected) Nodify so that it reflects the 'Virtual Family Room' and that you want family Room' to 'ICU-101' Example: Change 'XXX ICU-101 Personal Room' 10 ICU-101' Example: Change 'XXX ICU-101' Https://hostA.webex.com/meet/ZZZ.icu-101 to https://hostA.webex.com/meet/ZZZ.icu-101 to https://hostA.webex.com/meet/cu-101 Brown: Alternate Host Disable (that is, not selected) Nodify so that it reflects the 'Virtual Family Room' and that you want family Room' it to 'ICU-101' Example: Change 'XXX ICU-101' Family Room' to 'ICU-101' Family Room' it to 'ICU-101' Example: Change 'XXX ICU-101' Family Room' it to 'ICU-101' Family Room		Share	Disabled	
Encryption for voice & video in transit Cisco Webex Meetings PMR Meetings PMR Meetings PMR My Personal Room: Name' Modify so that it reflects the 'Virtual Family Room' name that you want family members to see in the 'Virtual Waiting Room' Modify so that the last section of the URL solely reflects the 'Virtual Family Room' name (without extraneous prefix) My Personal Room: Link' My Personal Room: Link' My Personal Room' name (without extraneous prefix) Ensures that each family member must be admitted to the video-call by ICU staff My Personal Room': Alternate Host Modify so that it Example: Change https://hostA.webex.com/meet/ZZZ.icu-101 to https://hostA.webex.com/meet/ZZZ.icu-101 to https://hostA.webex.com/meet/icu-101 Ensures that each family member must be admitted to the video-call by ICU staff My Personal Room': Alternate Host Modify so that it Example: Change https://hostA.webex.com/meet/ZZZ.icu-101 to https://hostA.webex.com/meet/zzz.icu-101 to https://hostA.webex.com/meet/icu-101 Branily Room' and that you want family Room' and that you want fami		Chat	Disabled	
Encryption for voice & video in transit Cisco Webex Meetings PMR Meetings PMR Meetings PMR My Personal Room 'Personal Room' Name' My Personal Room: Hat you want family members to see in the 'Virtual Waiting Room' My Personal Room: How 'Personal Room' How 'Personal Room' My Personal Room: How 'Personal Room' Link' My Personal Room: Hat you want family members to see in the 'Virtual Waiting Room' Link' My Personal Room: How 'Virtual Family Room' name (without extraneous prefix) My Personal Room: Selected) Automatic Lock My Personal Room': Alternate Host My Personal Room': Alternate Host My Personal Room': Selected) Alternate Host My Personal Room': Selected) Alternate Host Modify so that it Example: Change https://hostA.webex.com/meet/ZZZ.icu-101 to https://hostA.webex.com/meet/ZZZ.icu-101 to https://hostA.webex.com/meet/icu-101 Example: Change https://hostA.webex.com/meet/ZZZ.icu-101 to https://hostA.webex.com/meet/ZZZ.icu-101 to https://hostA.webex.com/meet/icu-101 My Personal Room: Selected) Automatic Lock My Personal Room': Selected) Automatic Lock Selected) My Personal Room: Selected) Automatic Lock Selected) My Personal Room: Selected) Automatic Lock Selected) My Personal Room: Selected)		End Meeting once	Enabled	
Voice & video in transit Cisco Webex Meetings PMR Meetings PMR Mey Personal Room:		Host leaves		
Cisco Webex Meetings PMR Room: 'Personal Room' Name' Room: 'Personal Room' that you want family members to see in the 'Virtual Waiting Room' hame' Noom' name that you want family members to see in the 'Virtual Waiting Room' hame' Room: 'Personal Room Link' Room' name (without extraneous prefix) My Personal Room Link' Room: Automatic Lock Pomping Selected) My Personal Room: Noom: Automatic Lock Pomping Selected (Indicate Selected) My Personal Room: Selected) My Personal Room: Selected) Automatic Lock Pomping Selected (Indicate Selected) My Personal Room: Selected) Alternate Host Pomping Selected (Indicate Selected) My Personal Room': Selected) Alternate Host Pomping Selected (Indicate Selected) My Personal Room': Selected) Alternate Host Pomping Selected (Indicate Selected) My Personal Room': Selected) My Personal Room': Selected) Alternate Host Pomping Selected (Indicate Selected) My Personal Room': Selected (Indicate Selected) My Person		Encryption for	Enabled	
Cisco Webex Meetings PMR Room: reflects the 'Virtual 'Personal Room' hame' hat you want family members to see in the 'Virtual Waiting Room' hame hast section of the last section of the 'Virtual Family Room' name (Without extraneous prefix) My Personal Room: Automatic Lock March and the last sected) Alternate Host My Personal Room: (Ominutes after meeting starts)		voice & video in		
Meetings PMR Personal Room: 'Personal Room: Name' My Personal Room: Personal Room' Name' My Personal Room: Personal Room' Name' My Personal Room: Personal Room Name' My Personal Room: Personal Room URL solely reflects the 'Virtual Family Room' name (without extraneous prefix) My Personal Room: Automatic Lock New Personal Room': Alternate Host Personal Room URL solely reflects the 'Virtual Family Room' name (without extraneous prefix) Personal Room': Selected) Siable (that is, not selected) Siable (that is, not selected) Alternate Host Pamily Room' name ('XXX ICU-101 Personal Room' to 'ICU-101' Example: Change https://hostA.webex.com/meet/ZZZ.icu-101 to https://hostA.webex.com/meet/icu-101 Ensures that each family member must be admitted to the video-call by ICU staff My Personal Room': Alternate Host		transit		
Meetings PMR Personal Room: 'Personal Room: Name' My Personal Room: Personal Room' Name' My Personal Room: Personal Room' Name' My Personal Room: Personal Room Name' My Personal Room: Personal Room URL solely reflects the 'Virtual Family Room' name (without extraneous prefix) My Personal Room: Automatic Lock New Personal Room': Alternate Host Personal Room URL solely reflects the 'Virtual Family Room' name (without extraneous prefix) Personal Room': Selected) Siable (that is, not selected) Siable (that is, not selected) Alternate Host Pamily Room' name ('XXX ICU-101 Personal Room' to 'ICU-101' Example: Change https://hostA.webex.com/meet/ZZZ.icu-101 to https://hostA.webex.com/meet/icu-101 Ensures that each family member must be admitted to the video-call by ICU staff My Personal Room': Alternate Host				
'Personal Room Name' Name' My Personal Room' My Personal Room: 'Personal Room' My Personal Room: Ink' My Personal Room (without extraneous prefix) My Personal Room: Automatic Lock 'My Personal Room': Auternate Host Alternate Host 'Personal Room' Disable (that is, not selected) Alternate Host 'CU-101' Example: Change https://hostA.webex.com/meet/ZZZ.icu-101 to https://hostA.webex.com/meet/ZZZ.icu-101 'ICU-101' Example: Change https://hostA.webex.com/meet/ZZZ.icu-101 to https://hostA.webex.com/meet/ZZZ.icu-101 'Example: Change https://hostA.webex.com/meet/ZZZ.icu-101 'Example: Change https://hostA.webex.com/meet/ZZZ.icu-101 'ICU-101' Example: Change https://hostA.webex.com/meet/ZZZ.icu-101 'ICU-101'	Cisco Webex	My Personal	Modify so that it	Example: Change
Name' that you want family members to see in the 'Virtual Waiting Room' My Personal Room: last section of the 'Personal Room' URL solely reflects the 'Virtual Family Room' name (without extraneous prefix) My Personal Room: Selected) Automatic Lock [O minutes after meeting starts] 'My Personal Room': Alternate Host Indicate the 'Virtual Family reflects to https://hostA.webex.com/meet/ZZZ.icu-101 to https://hostA.webex.com/meet/ZZZ.icu-101 to https://hostA.webex.com/meet/icu-101 Example: Change https://hostA.webex.com/meet/ZZZ.icu-101 to https://hostA.webex.com/meet/ZZZ.icu-101 Example: Change https://hostA.webex.com/meet/ZZ.icu-101 Example: Change https://hostA.webex.com/meet/ZZ.icu-101 Example: Change https://hostA.webex.com/meet/ZZ.icu-101 Example: Change https://hostA.webex.com/meet/ZZ.icu-101 Example: Ch	Meetings PMR	Room:	reflects the 'Virtual	'XXX ICU-101 Personal Room'
family members to see in the 'Virtual Waiting Room' My Personal Room:		'Personal Room	Family Room' name	to
see in the 'Virtual Waiting Room' My Personal Room: Iast section of the URL solely reflects the 'Virtual Family Room' name (without extraneous prefix) My Personal Room: My Personal Enable (that is, Selected) Automatic Lock Image (https://hostA.webex.com/meet/ZZZ.icu-101) to https://hostA.webex.com/meet/icu-101 to https://hostA.webex.com/meet/icu-101 be admitted to the video-call by ICU staff Image: Automatic Lock		Name'	that you want	'ICU-101'
My Personal Room: Modify so that the Room: last section of the URL solely reflects to https://hostA.webex.com/meet/ZZZ.icu-101 https://hostA.webex.com/meet/zZZ.icu-101 https://hostA.webex.com/meet/icu-101 https://hostA.webex.com/meet/icu-10			family members to	
My Personal Room: last section of the Personal Room: URL solely reflects the 'Virtual Family Room' name (without extraneous prefix) My Personal Room: Brable (that is, Room: Automatic Lock [0 minutes after meeting starts] 'My Personal Room': Alternate Host Modify so that the Example: Change https://hostA.webex.com/meet/ZZZ.icu-101 by https://hostA.webex.com/meet/icu-101 Ensures that each family member must be admitted to the video-call by ICU staff Ensures that each family member must be admitted to the video-call by ICU staff			see in the 'Virtual	
Room: 'Personal Room Link' My Personal Room: Automatic Lock My Personal Room': Auternate Host Room: Alst section of the URL solely reflects the 'Virtual Family Room' name (without extraneous prefix) Ensures that each family member must be admitted to the video-call by ICU staff https://hostA.webex.com/meet/ZZZ.icu-101 to https://hostA.webex.com/meet/cu-101 **My Personal **Automatic Lock** I Disable (that is, not selected) Alternate Host **Host Automatic Lock is admitted to the video-call by ICU staff **Automati			Waiting Room'	
'Personal Room Link' Lin		My Personal	Modify so that the	Example: Change
Link' the 'Virtual Family Room' name (without extraneous prefix) My Personal Room: Automatic Lock [O minutes after meeting starts] 'My Personal Room': Alternate Host https://hostA.webex.com/meet/icu-101 https://hostA.webex.com/meet/icu-101 Family Family Ensures that each family member must be admitted to the video-call by ICU staff Disable (that is, not selected)		Room:	last section of the	https://hostA.webex.com/meet/ <i>ZZZ</i> .icu-101
Room' name (without extraneous prefix) My Personal Room: Automatic Lock 'My Personal Room': Room': Automatic Lock Automatic		'Personal Room	URL solely reflects	to
(without extraneous prefix) My Personal Enable (that is, selected) Automatic Lock [0 minutes after meeting starts] 'My Personal Room': Selected) Alternate Host (without extraneous prefix) Ensures that each family member must be admitted to the video-call by ICU staff Disable (that is, not selected)		Link'	the 'Virtual Family	https://hostA.webex.com/meet/icu-101
extraneous prefix) My Personal Room: Automatic Lock (Io minutes after meeting starts) 'My Personal Room': Alternate Host Ensures that each family member must be admitted to the video-call by ICU staff admitted to the video-call by ICU staff Disable (that is, not selected)			Room' name	
My Personal Room: Automatic Lock 'My Personal Room': Alternate Host Enable (that is, selected) Inable (that is, selected) Ensures that each family member must be admitted to the video-call by ICU staff Inable (that is, selected)			(without	
My Personal Room: Automatic Lock 'My Personal Room': Alternate Host Enable (that is, selected) Inable (that is, selected) Ensures that each family member must be admitted to the video-call by ICU staff Inable (that is, selected)			extraneous prefix)	
Room: Automatic Lock [0 minutes after meeting starts] 'My Personal Room': Alternate Host selected) admitted to the video-call by ICU staff admitted to the video-call by ICU staff admitted to the video-call by ICU staff by ICU staff admitted to the video-call by ICU staff		My Personal		Ensures that each family member must be
meeting starts] 'My Personal Disable (that is, not selected) Alternate Host		Room:	selected)	admitted to the video-call by ICU staff
'My Personal Disable (that is, not selected) Alternate Host		Automatic Lock	[0 minutes after	·
Room': selected) Alternate Host			meeting starts]	
Room': selected) Alternate Host		'My Personal		
Alternate Host				
'My Personal <see note=""> Host PINs provide an additional layer of</see>		Alternate Host	,	
		'My Personal	<see note=""></see>	Host PINs provide an additional layer of
Room': security, whilst offering device flexibility. The				· · · · · · · · · · · · · · · · · · ·
Host PIN JavaScript macro (on the DX – see 4.4.3) has a		Host PIN		_ · · · · · · · · · · · · · · · · · · ·
variable that enters the Host PIN, to				· ' ' ' ' ' ' ' ' ' ' ' ' ' ' ' ' ' ' '
				streamline the start experience on the DX.

Figure 5 Cisco Webex Account/PMR



4.4.3 Cisco DX customisation and configuration

4.4.3.1 Cisco DX customisation

Custom Menus

A custom menu is developed for each Cisco DX.

The menu covers a discrete set of 'Virtual Family Rooms'. The exact set of 'Virtual Family Rooms' per DX is based on several local factors, including (but not limited to): overall number of 'Virtual Family Rooms' (see 4.2), number of DXs being deployed, etc.

The custom menu is implemented via a combination of a JavaScript web dial application macro and an XML-based touch screen menu.

JavaScript web dial macros application menu

- It leverages the following API:
 https://www.cisco.com/c/dam/en/us/td/docs/telepresence/endpoint/ce82/dx70-dx80-api-reference-guide-ce82.pdf
- The JavaScript web dial application menu is uploaded to the DX via <a href="https://<DX_ip_address">https://<DX_ip_address/web/macros (you will require administrator access to the DX to upload the file)

XML-based DX80 UI Menu

- The XML file is created for the UI menu layout, and invokes the JavaScript file, and is uploaded to the DX also.
- Browse to <a href="https://<DX">https://<DX ip address>/web/roomcontrol to upload the XML file (you will require administrator access to the DX to upload the file).

Note: Both files must be uploaded from a PC that is on the same network as the DX devices.

Samples of both files are hosted at this location:

https://github.com/CiscoDevNet/xapi-samples/tree/master/controls/family_link



Example DX menus

O DX-A: Menu with ICU-101, ICU-102...ICU-108

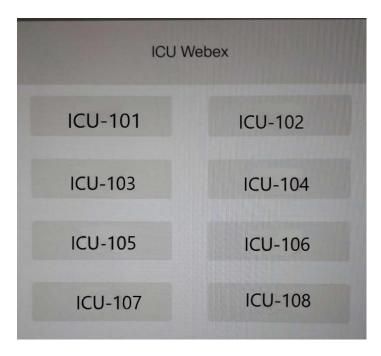


Figure 6: Customized menu on DX-A

- o DX-B: Menu with ICU-201, ICU-202...ICU-208
- o etc.

Custom Dial Icon

- A new button is added via Macros.
- Its name is set to 'Join Webex'.
- This button is configured to bring up the menu of 'Virtual Family Room's when clicked.

4.4.3.2 Other Cisco DX configuration

Setting	Set To	Reference link / Notes
Ultrasound Pairing	0	https://www.cisco.com/c/en/us/products/collaboration-
(Intelligent	(that is,	endpoints/intelligent-proximity.html
Proximity/Proximity	Disabled)	
Ultrasound)		
Default Feature Icons	Remove	(Call Whiteboard Join Webex)
Video Layout	'Equal'	
Self-view	On Top	
	Right	



Settings Menu	Locked	Lock the Settings menu so that the configuration is not
		accidentally changed

4.5 Other Technical aspects

4.5.1 Networking

Ethernet

Links to Cisco firewall requirements:

https://help.webex.com/en-us/WBX264/How-Do-I-Allow-Webex-Meetings-Traffic-on-My-Network

https://help.webex.com/en-us/WBX000028782/Network-Requirements-for-Webex-Teams-Services

Bandwidth planning for Webex

https://www.cisco.com/c/en/us/products/collateral/conferencing/webex-meetings/white paper c11-691351.html

Wifi as backup

While Wifi might result in good video calls, we recommend to hard-wire the DX units where possible, as there is less likelihood for service disruption. We do not recommend connecting the DX to a guest Wifi network that has web-portal sign-on, and limited duration per session. At a minimum, you should connect the DX to a Wifi network that supports WPA2 PSK.

4.5.2 Security

For the latest Cisco Webex security information, see www.cisco.com.

A current snapshot of Cisco Webex security posture is:

- In addition to complying with stringent internal standards, Cisco Webex also continually maintains third-party validations to demonstrate our commitment to information security. Cisco Webex is:
 - o ISO 27001 certified
 - Service Organization Controls (SOC) 2 Type II audited
 - o FedRAMP certified
 - o Cloud Computing Compliance Controls Catalogue (C5) attestation
 - Privacy Shield Framework certified



• Webex Security Whitepaper:

 $\frac{https://www.cisco.com/c/dam/en/us/products/collateral/conferencing/webex-meeting-center/white-paper-c11-737588.pdf$



5 Appendices

5.1 Credits

"Icons made by <u>Pixelmeetup</u>, <u>Freepik</u> from <u>www.flaticon.com</u>"