PROTECTION | PENSIONS | INVESTMENTS

ifunds & ifunds Alpha quarterly update

Quarter 2, 2021

Noel Hackett (QFA,RPA, PTP, Dip Investments) E:Noel.hackett@newireland.ie M:086-8186163



investment funds



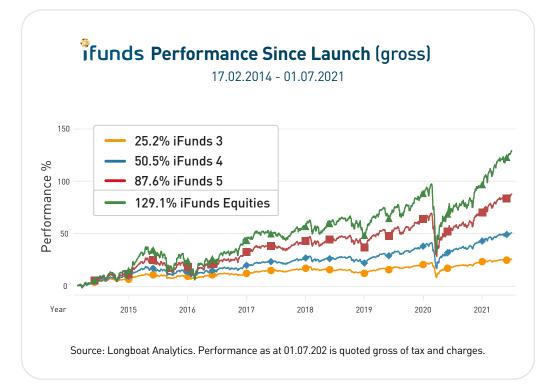
Contents

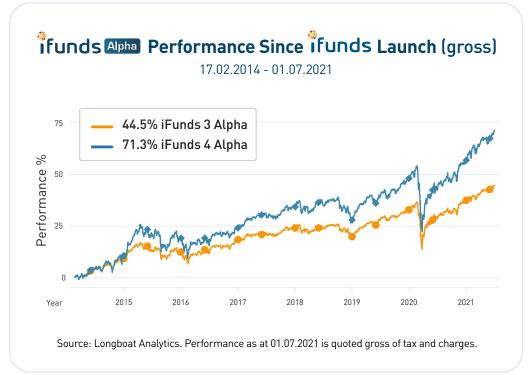
The ifunds & ifunds Alpha Range	Click here
ifunds 3	Click here
ifunds 4	Click here
ifunds 5	Click here
	Click here
ifunds 3 Alpha	Click here
	Click here

For the up to date performance and asset split information for our ifunds & ifunds Alpha Range, click on Fund Centre



The funds & funds Alpha Range





Warning: The value of your investment can go down as well as up. Warning: iFunds may be affected by changes in currency exchange rates. Warning: If you invest in these funds you may lose some or all of the money you invest. Warning: Past performance is not a reliable guide to future performance.

Notes

Performance is shown from the launch of the 4 main iFunds, which is close of business 14/02/2014. Performance quoted to 01 July 2021 is gross of tax and charges. Please refer to the final page of report for further information. Note: On 5 July 2019, the PBIS Conservative Fund was renamed iFunds 3 Alpha and the PBIS Balanced Fund was renamed iFunds 4 Alpha. ີ້ funds 3 Performance Review



iFunds 4

iFunds 5 | iFu

iFunds Equities

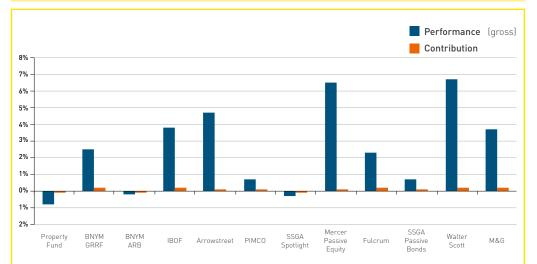
iFunds 3 Alpha click here iFunds 4 Alpha



Low to Medium Risk



Component Fund Performance & Contribution to Performance for Q2 2021



Source: Investment Markets. These figures are estimates only. Performance is quoted gross of tax and charges. The performance and contribution figures shown are for the period held by the fund over the quarter. The Cash Fund has not been included as its contribution is not material.

Warning: These figures are estimates only. They are not a reliable guide to the future performance of your investment.

Performance Commentary

Over Quarter 2 2021, **iFunds 3** generated a return of 1.3%.

Although optimism about the economic recovery continued and equity markets globally continued to rise, 'Value' investing was outperformed by 'Growth' investing. SSGA's **Spotlight** fund, which has a Value style, lost 0.3% in the quarter. **Walter Scott Global Equity**, by contrast, is more focused on growth and quality, and performed better, gaining 6.8%.

Despite concerns about inflation, passive global bonds (hedged to Euros) generated modestly positive returns in the quarter. The actively-managed **PIMCO** global bond fund gained 0.8%.

During the quarter the allocation to the Insight multi-asset fund (**Insight Broad Opportunities Fund**) was reduced from 7% to under 4%. This was reallocated between equities (**Arrowstreet**), bonds (**PIMCO**), alternatives (**Fulcrum**), and cash.

The ability of the **iFunds** Range to generate returns from multiple strategies and managers continues to be a key driver of performance.

Warning: The value of your investment can go down as well as up. Warning: iFunds may be affected by changes in currency exchange rates. Warning: If you invest in these funds you may lose some or all of the money you invest. Warning: Past performance is not a reliable guide to future performance.

Notes

[°]funds 4



iFunds 3

click here

s 4 | iFunds 5

iFunds 5 | iFunds click here clic

iFunds Equities

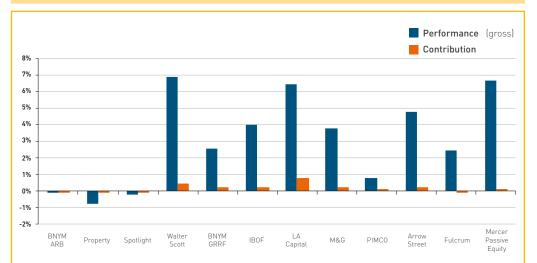
iFunds 3 Alpha click here iFunds 4 Alpha



Medium Risk



Component Fund Performance & Contribution to Performance for Q2 2021



Source: Investment Markets. These figures are estimates only. Performance is quoted gross of tax and charges. The performance and contribution figures shown are for the period held by the fund over the quarter. The Cash Fund has not been included as its contribution is not material.

Warning: These figures are estimates only. They are not a reliable guide to the future performance of your investment.

Performance Commentary

Over Quarter 2 2021, **iFunds 4** generated a return of 2.4%.

Although optimism about the economic recovery continued and equity markets globally continued to rise, 'Value' investing was outperformed by 'Growth' investing. SSGA's **Spotlight** fund, which has a Value style, lost 0.3% in the quarter. **Walter Scott Global Equity**, by contrast, is more focused on growth and quality, and performed better, gaining 6.8%.

Despite concerns about inflation, passive global bonds (hedged to Euros) generated modestly positive returns in the quarter. The actively-managed **PIMCO** global bond fund gained 0.8%.

During the quarter the allocation to the Insight multi-asset fund (**Insight Broad Opportunities Fund**) was reduced from 7% to under 4%. This was reallocated between equities (**Arrowstreet**), bonds (**PIMCO**), alternatives (**Fulcrum**), and cash.

The ability of the **iFunds** Range to generate returns from multiple strategies and managers continues to be a key driver of performance.

Warning: The value of your investment can go down as well as up. Warning: iFunds may be affected by changes in currency exchange rates. Warning: If you invest in these funds you may lose some or all of the money you invest. Warning: Past performance is not a reliable guide to future performance.

Notes

iFunds 4



iFunds Equities

```
iFunds 3 Alpha
click here
```

iFunds 4 Alpha click here

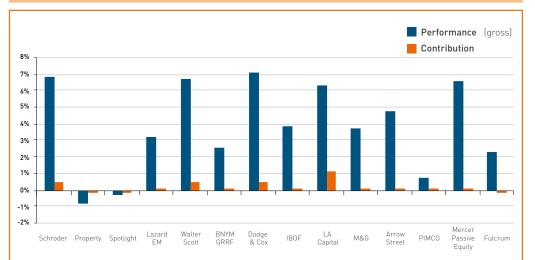
[†]funds 5

New Ireland Risk Rating

Medium to High Risk



Component Fund Performance & Contribution to Performance for Q2 2021



Source: Investment Markets. These figures are estimates only. Performance is quoted gross of tax and charges. The performance and contribution figures shown are for the period held by the fund over the quarter. The Cash Fund has not been included as its contribution is not material.

Warning: These figures are estimates only. They are not a reliable guide to the future performance of your investment.

Performance Commentary

Over Quarter 2 2021, **iFunds 5** generated a return of 3.8%.

Although optimism about the economic recovery continued and equity markets globally continued to rise, 'Value' investing was outperformed by 'Growth' investing. SSGA's **Spotlight** fund, which has a Value style, lost 0.3% in the quarter. **Dodge & Cox Global Stock Fund** is also a Value fund but performed much better, gaining 7.1%. Dodge & Cox have had a positive view on Energy stocks, which have generally benefited from the ongoing economic recovery. **Walter Scott Global Equity**, which is more focused on growth and quality, also participated well in rising stock markets, gaining 6.8%.

Despite concerns about inflation, passive global bonds (hedged to Euros) generated modestly positive returns in the quarter. The actively-managed **PIMCO** global bond fund gained 0.8%.

During the quarter the Insight multi-asset fund (**Insight Broad Opportunities Fund**) was removed from **iFunds 5**. The proceeds from this were reallocated between bonds (**PIMCO**), alternatives (**Fulcrum**), cash, and property.

The ability of the **iFunds** Range to generate returns from multiple strategies and managers continues to be a key driver of performance.

Warning: The value of your investment can go down as well as up. Warning: iFunds may be affected by changes in currency exchange rates. Warning: If you invest in these funds you may lose some or all of the money you invest. Warning: Past performance is not a reliable guide to future performance.

Notes

The iFunds & iFunds Alpha Range click here

funds Equities

iFunds 4

iFunds 5 | i


iFunds Equities

```
iFunds 3 Alpha
```

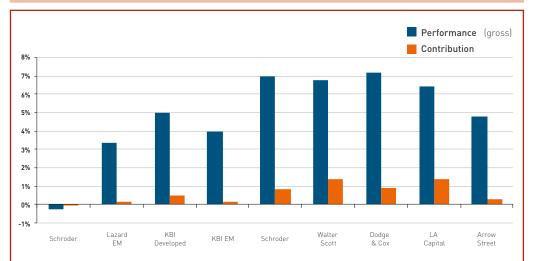
iFunds 4 Alpha



High Risk



Component Fund Performance & Contribution to Performance for Q2 2021



Source: Investment Markets. These figures are estimates only. Performance is quoted gross of tax and charges. The performance and contribution figures shown are for the period held by the fund over the quarter. The Cash Fund has not been included as its contribution is not material.

Warning: These figures are estimates only. They are not a reliable guide to the future performance of your investment.

Performance Commentary

Over Quarter 2 2021, iFunds Equities generated a return of 5.3%.

Although optimism about the economic recovery continued and equity markets globally continued to rise, 'Value' investing was outperformed by 'Growth' investing. SSGA's **Spotlight** fund, which has a Value style, lost 0.3% in the quarter.

Dodge & Cox Global Stock Fund is also a Value fund but performed much better, gaining 7.1%. Dodge & Cox have had a positive view on Energy stocks, which have generally benefited from the ongoing economic recovery. **Walter Scott Global Equity**, which is more focused on growth and quality, also participated well in rising stock markets, gaining 6.8%.

The ability of the **iFunds** Range to generate returns from multiple strategies and managers continues to be a key driver of performance.

Warning: The value of your investment can go down as well as up. Warning: iFunds may be affected by changes in currency exchange rates. Warning: If you invest in these funds you may lose some or all of the money you invest. Warning: Past performance is not a reliable guide to future performance.

Notes

The iFunds & iFunds Alpha Range click here

funds 3 Alpha

iFunds 3

iFunds 4

iFunds 5 | iFun

iFunds Equities | click here



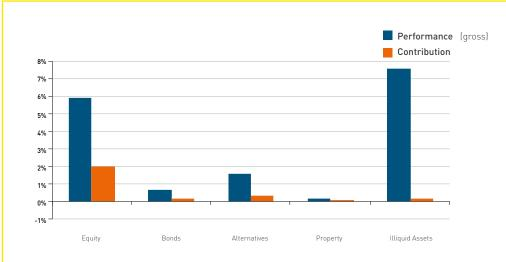
iFunds 4 Alpha click here

New Ireland Risk Rating

Low to Medium Risk



Asset Performance & Contribution to Performance for Q2 2021



Source: Investment Markets. These figures are estimates only. Performance is quoted gross of tax and charges. The performance and contribution figures shown are for the period held by the fund over the quarter. The Cash Fund has not been included as its contribution is not material.

Warning: These figures are estimates only. They are not a reliable guide to the future performance of your investment.

Performance Commentary

In quarter 2 2021 **iFunds 3 Alpha** generated a return of 2.7% for risk category 3 investors, bringing the year to date return to 5.3%. The return in the quarter was driven by continued strong returns in equities and alternatives. Equities, alternatives, private equity, bonds and property all contributed positively to performance.

Over the quarter there was one asset allocation change:

• Towards the end of the quarter we reduced the equity allocation from 34% to 32% in **iFunds 3 Alpha** with the proceeds reinvested in alternatives. We have run higher than normal equity allocations in the fund since mid-2020 and the strategy is to gradually reduce this in 2021. We believe alternatives can deliver positive returns without the same level of risk as equities.

The best performing equity fund in the quarter was the **SSGA World Index Equity Fund** which was up over 6%. The **KKR Private Equity Fund** was up 8% and the **UBS Currency Fund** up almost 9% demonstrating Alpha's ability to generate returns from multiple sources.

Warning: The value of your investment can go down as well as up. Warning: iFunds may be affected by changes in currency exchange rates. Warning: If you invest in these funds you may lose some or all of the money you invest. Warning: Past performance is not a reliable guide to future performance.

Notes

The iFunds & iFunds Alpha Range click here

funds 4 Alpha

iFunds 3 |

iFunds 4

iFunds 5 | click here iFunds Equities

iFunds 3 Alpha

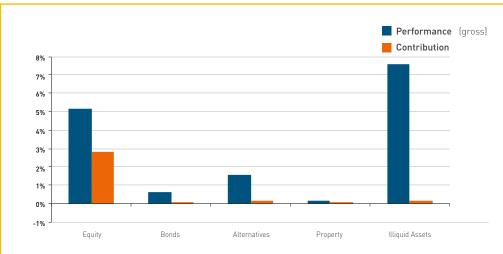


New Ireland Risk Rating

Medium Risk



Asset Performance & Contribution to Performance for Q2 2021



Source: Investment Markets. These figures are estimates only. Performance is quoted gross of tax and charges. The performance and contribution figures shown are for the period held by the fund over the quarter. The Cash Fund has not been included as its contribution is not material.

Warning: These figures are estimates only. They are not a reliable guide to the future performance of your investment.

Performance Commentary

In quarter 2 2021 **Funds 4 Alpha** generated a return of 3.6% for risk category 4 investors, bringing the year to date return to 9.2%. The return in the quarter was driven by continued strong returns in equities and alternatives. Equities, alternatives, private equity, bonds and property all contributed positively to performance.

Over the quarter there was one asset allocation change:

• **iFunds 4 Alpha** increased its allocations to the **Hermes Asia ex Japan Equity Fund and Global Fundamentals** in May. Both funds have an active value style bias which we believe will outperform this year. The overall equity weight was unchanged as we reduced the **SSGA World Index Equity Fund**.

The best performing equity funds in the quarter were the **Hermes European Alpha Equity Fund** and the **SSGA US Index Equity Fund** which were both up over 7%. Both funds benefitted from the re-opening of economies in Europe and the US. The **KKR Diversified Private Equity Fund** was up 8% and the **UBS Currency Fund** up almost 9% demonstrating the fund's ability to generate returns from multiple sources.

Warning: The value of your investment can go down as well as up. Warning: iFunds may be affected by changes in currency exchange rates. Warning: If you invest in these funds you may lose some or all of the money you invest. Warning: Past performance is not a reliable guide to future performance.

Notes

To find out more about ifunds & ifunds Alpha:

📎 Investments 01 523 9810* | Pensions 01 523 9704*

For the up to date performance and asset split information for our ifunds & ifunds Alpha range, click on Fund Centre



* Calls may be recorded for service, training, verification and analysis purposes.

Performance figures in this document are quoted gross of tax and charges. Fund management charges vary per product type. For further details of charges, please refer to the product literature or talk to your New Ireland Broker Consultant. Exit tax (up to 41% currently) applies to gains on life assurance investment policies. A Government levy (currently 1% of the premium amount) applies to all premiums paid to a life assurance policy.

Any references to an investment manager may refer to the investment manager of an underlying collective investment vehicle.

Terms and conditions apply. New Ireland reserves the right to review the risk categorisation of its funds at any time. While great care has been taken in its preparation, this document is of a general nature and should not be relied on in relation to specific issues without appropriate financial, insurance, investment or other professional advice. The content of this document is for information purposes only and does not constitute an offer or recommendation to buy or sell any investment or to subscribe to any investment or advisory service. While the information has been taken from sources we believe to be reliable, we do not guarantee its accuracy or completeness and any such information may be incomplete or condensed. All opinions and estimates constitute best judgement at the time of publication and are subject to change without notice. Please note that mention of specific stocks/shares or investments. The details shown in this document relating to funds and their composition are as at the date of this document unless otherwise stated and may change over time. If there is any conflict between this document and the policy conditions, will apply.

The risk categories in this document have been determined by New Ireland. Separately European Union (EU) law requires that a risk indicator be applied to the fund if certain products are held (excludes pensions), and it may differ from the New Ireland risk category. The EU indicator is stated in the Fund Information Sheet and can be found on our website at **fundcentre.newireland.ie/#KIDS**. Please see the Smart Funds or FutureSave brochure for further details.

iFunds may hold some assets directly, may invest in other funds that provide exposure to the assets or may invest in other collective investment vehicles, such as MGI Funds plc. Such collective investment vehicles provide exposure to other funds and can enable cost reductions due to size.

MGI Funds plc is authorised by the Central Bank of Ireland as an Undertaking for Collective Investment in Transferable Securities (UCITS).

BNY Mellon Asset Management International Limited, BNY Mellon Centre, 160 Queen Victoria Street, London EC4V 4LA. Registered in England No. 1118580. Authorised and regulated by the Financial Conduct Authority. CP8083-08-03-2012(12m). BNY Mellon Asset Management International Limited, BNY Mellon Global Management Limited (BNY MGM), Newton, Insight, Walter Scott and any other BNY Mellon entity mentioned are all ultimately owned by The Bank of New York Mellon Corporation.

State Street Global Advisors Ireland Limited is regulated by the Central Bank of Ireland. Incorporated and registered in Ireland at Two Park Place, Upper Hatch Street, Dublin 2. Registered number 145221. Member of the Irish Association of Investment Managers.

M&G Securities is authorised by the Financial Conduct Authority (no. 122057) and acts as the appointed authorised corporate director/management company of the Funds. The registered office is Laurence Pountney Hill, London EC4R 0HH, UK. Registered in England No. 90776.

KBI Global Investors Ltd. (KBIGI) is regulated by the Central Bank of Ireland.

Schroder Investment Management Limited is registered in England and Wales 1893220. Registered office: 31 Gresham Street, London, EC2V 7QA.

Dodge & Cox Worldwide Investments Ltd. is authorised and regulated by the Financial Conduct Authority. Company number 7019186.

PIMCO Europe Ltd is authorised as an investment manager and advisor by the Financial Conduct Authority in the United Kingdom, to provide investment management and advisory services.

Fulcrum Asset Management LLP is authorised and regulated by the Financial Conduct Authority.

Arrowstreet Capital, Limited Partership is authorised as an investment manager and advisor registered with the US Securities and Exchange Commission.

Investment Markets is an investment management unit within Bank of Ireland. Bank of Ireland trading as Bank of Ireland Investment Markets is regulated by the Central Bank of Ireland. A member of Bank of Ireland Group.

New Ireland Assurance Company plc is regulated by the Central Bank of Ireland. A member of Bank of Ireland Group. The Company may hold units in the funds mentioned on its own account and the underlying component funds may hold Bank of Ireland shares from time to time.